Automated Dielectric Breakdown Test Set for Insulating Materials



Testing Applications

Designed to measure dielectric breakdown and dielectric strength of a wide range of solid electrical insulating materials, at commercial power frequencies, within the ASTM D149 and IEC 60243-1 standards as well as other comparable international standards.

Models Available

- 6CC20-0.8/D149
- 6CC50-2/D149
- 6CC100-5/D149
- 6TC4100-10/50-2/D149
- 4TC40-10/D149
- 4TC100-10/D149




- Standard output voltages up to 100 kV AC and DC
- Rugged, mobile steel cabinet
- Integrated test chamber



Safety and Design Features

- Programmable Logic Controller and Operator Terminal utilized to control all aspects of test sequences
- Selectable automatic or manual operating modes
- Programmable rate of rise
- Over-voltage preset
- Peak-reading memory voltmeter
- Circuit breaker protection
- Test chamber with safety interlock, stress relief shielding, and transparent door
- Fast-acting as well as thermal overload protection
- Over-current trip point is adjustable from 10% to 110% of rated output current
- Rugged steel cabinet with durable painted finish
- Casters for ease of mobility
- Writing shelf on front of cabinet
- Fork lifting provisions
- Two copies of operation/maintenance manual



600C Series Controls

- Auto-ranging display of voltage and current. Accuracy of ±0.8% of reading + 0.2% of range +LSD.
- Failure memory voltmeter function
- Auto-voltage, over-voltage, and over-current setpoint
- Stop watch, duration, dwell timer functions
- Auto-step and auto-cycle functions
- Motorized regulator
- Variable ramp rate (desired rate of rise may be entered)
- Ethernet port
- Graphic display

Software Package

2179 V 0.49 mA

2108 V 0.49 mA

250 V 0.49 mA

henix Technologie

10-10-04 AM Test Co

10:00:17 AM Test Consiste

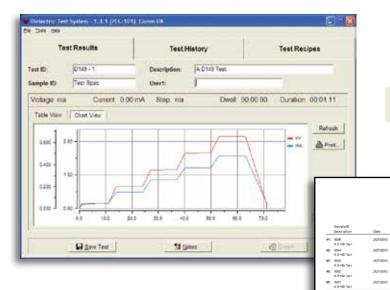
10:06:38 AM Test Complete

Industrial Drive cident, MD. 21520 (301) 746-0118

Specific test parameters can be entered or previous test files or "recipes" can be recalled for easy test duplication.


Test results are graphically displayed to pin-point real-time voltage, current, dwell, and duration characteristics.

Results can be stored in a variety of configurations. (Computer is not included.)



Test Fixtures

A wide variety of test fixtures with electrodes are available.



The most common are:

- TF1 : Opposing cylinders 2" (51 mm) in diameter, 1" (25 mm) thick with edges rounded to 0.25" (6.44 mm) radius.
- TF2 : Opposing cylinders 1" (25 mm) in diameter, 1" (25 mm) thick with (3.2 mm) radius.
- TF3 : Opposing cylinder rods 0.25" (6.4 mm) in diameter, with edges rounded to 0.0313" (0.8 mm) radius.
- **TF4** : Flat plates 0.25" (6.4 mm) thick and 4.25" (108 mm) wide with edges square and ends rounded to 0.125" (3.2 mm) radius.
- TF5 : Hemispherical electrodes 0.5" (12.7 mm) in diameter.
- **TF6**: Opposing cylinders: the lower one 3" (75 mm) in diameter, 0.6" (15 mm) thick; the upper one 1" (25 mm) in diameter, 1" (25 mm) thick; with edges of both rounded to 0.12" (3 mm) radius.

Options

- Non-heated oil bath for test fixtures
- Heated oil bath for test fixtures
- Combination AC/DC supplies or DC only units
- Ground Stick, 2-piece design, with a 25' (8 m) ground lead
- Discharge Stick (100 kV, 100 k $\Omega,$ 50 kJ), 2-piece design with a 25' (8m) ground lead

			AC UNITS		
	MODE	L	6CC20-0.8/D149	6CC50-2/D149	6CC100-5/D149
INPUT	Voltage / Current		120 V, 12 A 230 V, 7 A	120 V, 23 A 230 V, 13 A single phase 50 or 60 Hz (one must be specified)	230 V, 25 A
OUTPUT	Voltage / Cu	,	≈0-20 kVAC, 40 mA ≈0-3 kVAC, 100 mA	≈0-50 kVAC, 40 mA ≈0-5 kVAC, 100 mA	≈0-100 kVAC, 50 mA ≈0-10 kVAC, 100 mA
DUTY CYCLES	Continuous 1 hr ON/1 hr Off		0.8 kVA	for breakdown testing 2.0 kVA	5.0 kVA
DIMENSIONS & WEIGHTS	Overall	Length Width Height Weight	52" (1321 mm) 30" (762 mm) 68" (1727 mm) 550 lbs (249 kgs)	52" (1321 mm) 30" (762 mm) 68" (1727 mm) 600 lbs (272 kgs)	62" (1575 mm) 35" (889 mm) 68" (1727 mm) 1050 lbs (476 kgs)
	Test Chamber	Length Width Height	29" (737 mm) 26" (660 mm) 22" (559 mm)	29" (737 mm) 26" (660 mm) 22" (559 mm)	34" (864 mm) 31" (787 mm) 22" (559 mm)

	MODEL	AC/DC UNITS 6TC4100-10/50-2/D149
INPUT	Voltage / Current	120 V, 25 A 230 V, 13 A single phase
٤	Frequency	50 or 60 Hz (one must be specified)
OUTPUT	Voltage / Current	≈0-50 kVAC, 40 mA ≈0-100 kVDC, 10 mA
DUTY CYCLES	Continuous 1 hr ON/1 hr Off	for breakdown testing 2.0 kVA
DIMENSIONS & WEIGHTS	Overall	consult factory

DC UNITS					
4TC40-10/D149	4TC100-10/D149				
120 V, 8 A	120 V, 14 A				
230 V, 5 A	230 V, 8 A				
single phase					
50 or 60 Hz (one must be specified)					
≈0-40 kVDC, 10 mA	≈0-100 kVDC, 10 mA				
for breakdown testing					
400 W	1000 W				
consult factory	consult factory				



WORLD HEADQUARTERS

Phenix Technologies, Inc. 75 Speicher Drive Accident, MD 21520 USA Ph: +1.301.746.8118 Fx: +1.301.895.5570 Info@phenixtech.com

BRANCH OFFICES

 Phenix Systems AG

 Riehenstrasse 62A, 4058 Basel, Switzerland

 Ph: +41.61.383.2770, Fx: +41.61.383.2771, Info@phenixsystems.com

 Phenix Asia

 Zhong Cheng Rd, Sec 1, No 177, 2F, Taipei 11148 Taiwan

 Ph: +886.2.2835.9738, Fx: +886.2.2835.9879, Info@phenixasia.com





www.phenixtech.com